Thermo Scientific Antaris IGS Gas Analyzer



Exceptional Multicomponent FT-IR Gas Analysis



Bulk Gas Purity Analysis



Specialty Gas



Combustion Emissions Monitoring and Air Bag Effluent Analysis



Environmental



Breathing Gas



Semiconductor/Electronic Gas Suppliers



A Complete System for Gas Analysis

The Thermo Scientific Antaris IGS analyzer is a multi-component gas system capable of simultaneously analyzing over 100 gas species. Developed as an industrial Fourier Transform Infrared (FT-IR) system that can be deployed in either a rack-mount manufacturing environment or a table-top quality control area, the Antaris IGS analyzer provides the industry's highest possible performance in calibration and stability, method transferability, and high speed data acquisition.

Total Solution

The Antaris IGS gas analyzer was specifically developed to meet the needs of demanding gas applications. The analyzer's design and extensive support programs were developed with input from industry market leaders to offer a solution to your specific gas analysis needs. This analyzer is the first integrated gas analysis system to offer:

Low Cost of Operation (CoO) –

Between Failure (MTBF)

(PCS) support

Greater than five year Mean Time

MES and Process Control System

- Industrial rack-mount and table-top configurations
- Continuous quantitative analysis and visual display of gases in real-time
- High resolution research-grade system performance
- Integrated temperature control
- Intuitive, push-button operation
- System-to-system repeatability for method calibration transfer and simple method maintenance





Gas Analysis Capabilities

With our extensive offering of gas spectral libraries and our dedicated gas calibration lab, we offer the widest variety of industry-specific or custom gas applications. Our factory calibration lab can provide gasoline, diesel, or catalyst combustion calibrations, fire science calibrations, compressed air or aviator breathing gas calibrations, and air bag effluent calibrations. Our worldwide global support team can provide support for on-site custom gas calibrations, as well as installation of standard gas calibrations available from our factory.

The following is a partial list of components that can be analyzed by the Antaris IGS system.

1, 2-Dibromoethane	Methyl nitrite
Dichlorodifluoromethanc	Nitric acid
Ethane	Nitric oxide
Ethanol	Nitrogen dioxide
Ethyl acetate	Nitrogen trifluoride
Ethyl acrylate	Nitrous acid
Ethylene	Nitrous oxide
Ethylene oxide	n-Pentane
Formaldehyde	Phosgene
Formic acid	Phosphine
Furan	Propane
n-Hexane	Styrene
Hydrogen bromide	Sulfur dioxide
Hydrogen chloride	Sulfur hexafluoride
Hydrogen cyanide	Silane
Hydrogen fluoride	Silicon tetrachloride
Hydrogen sulfide	Toluene
Isobutanol	Trichloroethylene
Isobutylene	Vinyl bromide
Isopropanol	Vinyl chloride
Methane	Water
Methanol	m-Xylene
Methyl acrylate	o-Xylene
Methyl amine	p-Xylene
	Dichlorodifluoromethanc Ethane Ethanol Ethyl acetate Ethyl acrylate Ethylene Ethylene oxide Formaldehyde Formic acid Furan n-Hexane Hydrogen bromide Hydrogen cyanide Hydrogen sulfide Isobutanol Isobutylene Isopropanol Methane Methyl acrylate

Methyl isobutyl ketone

Chlorotrifluoromethane Methyl ethyl ketone

Dihorane

INTUITIVE GAS ANALYSIS

The operation of the Thermo Scientific Antaris IGS gas analyzer is accomplished with Thermo Scientific RESULT software, specifically designed for process applications and routine analysis on the manufacturing floor. The revolutionary design of this software provides easy-to-use tools for routine analysis, method development, method transfer, operation setup, and data analysis.

From Spectra to Results: RESULT™ Analyzer Software

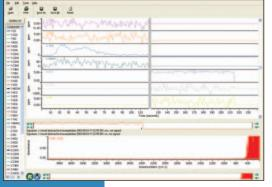
- Capable of collecting and analyzing spectra at 5 scans per second (5 hertz data collect) at 0.5 cm⁻¹ resolution
- Push-button operation requiring minimal operator training
- User operation defined by system login.
 Complete system security with user passwords, log-ins, and digital signatures
- Remote-start capabilities
- · Real-time component quantitative results
- Run-time gas analysis interface allowing real-time display of control charts, multiple quantitative curves (concentration over time) and spectra
- Integrated operator Standard Operating Procedures (SOP's)

- Output of real-time results via OPC server for use by Manufacturing Execution Systems (MES)
- Software control of gas cell temperature and monitoring of gas pressure
- Automatic archival of component concentration, spectra, interferograms, and gas analysis parameters
- Customizable reports
- Execution of multiple quantitative methods during a single analysis, an essential tool for some analyses, including combustion gases
- Powerful data analysis viewer for reviewing completed measurements.
 Review complete concentration curves and single or multiple groups of spectra

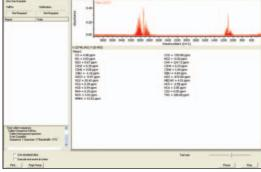
Thermo Scientific TQ Analyst Chemometric Gas Analysis Tool

TQ Analyst™ software delivers method development tools specifically suited to meet the demanding needs of gas analysis

- Automated selection tools for method, region, pathlength, and standards
- Automatic import of existing Quant Pad and TQ Analyst methods
- Composite components a unique feature providing the ability to produce a computed value from the concentration results, including multiple peaks calculations.
 This is useful to compute gas species such as the total NO_x value
- Interference components provides the ability to ignore gas components that may introduce error due to interfering spectral bands
- Multiple spectral regions using common baseline
- Variety of pathlength, temperature, pressure, and baseline correction tools
- Diagnostic tools including Principle Component, Variance Spectrum, Pure Component Spectra, Correlation Spectra, and Cross Validation



RESULT viewer interface



Operation run time gas analysis report



Unparalleled High-Speed Gas Analysis Through Superior Spectrometer Design and Performance

Automated Data Output

Thermo

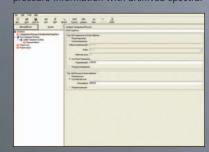
This analyzer is capable of transferring real-time results to a

LIMS or PCS system using flexible output tools including Ethernet,

High-Speed USB 2.0, and a variety of industry standard protocols.

Computer Automation

The Antaris™ IGS system provides powerful integration of hardware and software for intuitive operation, while guaranteeing complete, accurate analysis for every measurement. In addition to the automatic setting of collection and system parameters, the analyzer also provides monitoring of gas cell temperature and pressure. Gas cell temperature can be controlled by the software, as well as storing temperature and pressure information with archived spectra.



Automated System Qualification

With the Thermo Scientific ValPro IGS system qualification package, the Antaris IGS analyzer incorporates an internal validation standards wheel to perform automated spectrometer tests as defined by the European and Japanese Pharmacopeia. The proprietary validation wheel contains all the NPL and NIST traceable standards necessary to perform wavelength accuracy, resolution, linearity, system noise and energy throughput tests. System performance

verification and qualification is initiated with the push of a button. The unique dual beampath design eliminates the possiand damage to the reference standards



Gas Analysis System

ANTARIS

The unique Antaris IGS analyzer is an FT-IR spectrometer designed for use in harsh, industrial environments. It provides a robust yet small footprint package for either

Industrial Spectrometer



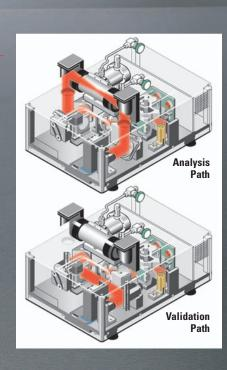
rack-mount or table-top operation in at-line, near-line or on-line implementation. The system is compatible with industry-standard 19-inch racks.

> concentrations for corrosive. caustic, heated and ambient



Optional Dual Beampath Design with


Ideal for system performance qualification. push-button automation allows operators to easily verify the system performance, independent of a gas cell and the calibration. This makes for easy troubleshooting of potential failures. The unique industrial design also protects spectrometer components from harmful gases should a gas line or gas cell fail.



Open Sampling Architecture

The Antaris IGS analyzer is designed to accommodate a variety of gas cell options, while maintaining a compact system footprint. The analyzer can be configured with a wide range of gas cells for a variety of samples and

analysis.



ValPro™ System Qualification Package

Method transferability is made possible by unparalleled stability, precision, accuracy, and reproducibility.

The Antaris IGS analyzer provides research-grade system performance in an industrial spectrometer.

To reduce system-to-system spectrometer variability, the analyzer is manufactured in a stringent ISO 9000 environment using manufacturing tests to ensure system-to-system matching. Each analyzer uses precision-based component layout with permanently aligned optics.

High-speed data acquisition at high spectral resolution for real-time gas analysis. Made possible by the Thermo Scientific Vectra interferometer, the Antaris IGS system continually monitors itself and provides "real-time" automatic optimization of the optical signal. The Vectra™ interferometer with dynamic alignment is also used in Thermo Scientific Nicolet research FT-IR spectrometers. It provides exceptional high resolution line shapes, superior long and short term stability, and high speed/high resolution data collection. This combination of speed and performance provides a system capable of collecting data at 5 scans per second at 0.5 cm⁻¹ resolution, ideal for detailed analysis of rapidly changing complex gas mixtures.

The dynamically aligned interferometer, with pinned-in-place, pre-aligned components, ensures permanent optic alignment. With no instrumental variation introduced into spectral collections or calibrations, method transferability is ensured. In addition, method maintenance is virtually eliminated allowing for uninterrupted operation and analysis.

The Antaris IGS analyzer provides the lowest CoO available in a gas system. The system also provides a long MTBF (> 5 years). Time-tested, high quality components are used in the construction of the system. With over 25 years of experience as the leader in FT-IR instrumentation, our laser, interferometer, source, and optical components have a proven performance track record. In addition, easy user-replaceable consumables, such as the IR source, minimize down time with no impact on data analysis or results.

Error-free operation – RESULT software allows deployment of SOP-based analyses which guarantee error-free performance, ensuring measurements are conducted consistently from measurement-to-measurement and from site-to-site.

Features and Benefits of Antaris IGS Analyzer

Feature	Benefits
Superior Performance — best stability, signal-to-noise, resolution and reproducibility on the market	Fast analysis, capable of collecting and analyzing spectra at 5 scans per second at $0.5~\rm cm^3$; Spectral Range $6000-370~\rm cm^3$; Continuous operation with reproducible and accurate results; Low CoO; MTBF > 5 years
Pinned-in-Place, Permanently Aligned Optical Design	Method transferability; Instrument-to-instrument accuracy and reproducibility
Extensive Product and Application Support	Streamline your method development and validation; Industry and custom calibrations; On-site application development; Save time and money by shortening development
RESULT Analyzer Software	Push-button operation; Simultaneous quantitative analysis of more than 100 gases; Minimal operation training, integrated SOP's; MES and PCS support
TQ Analyst Chemometric Software for Method Development	Quantitative measurements: CLS, PLS, PCR, SMLR, Beer's Law
	Qualitative measurement including: QC compare, Search Standards, Similarity Match, Distance Match, Discriminant Analysis; Measure only mode: peak height, peak location, area, ratio, signal-to noise, center of gravity; Automatic method, region, pathlength, standard selection; Variety of pathlength and baseline correction tools; Diagnostic tools including Principle Components, Variance spectrum, Pure Component Spectra, Correlation Spectra, Cross Validation (RMSECV)
ValPro IGS System Qualification Package and PQ Testing	Complete system performance verification including DQ, IQ, OQ; Designed in accordance with GLP and cGMP guidelines; Optional system performance verification using internal NIST-traceable validation wheel
Automated Validation Wheel with Traceable Standards	Automated performance verification that can be executed at any time; System verification with no possibility of operator error; Independent verification of spectrometer performance
Internal Calibration	No external calibration required; Instrument is precise to 0.01 cm ⁻¹ ; No artifacts due to instrumental variations
Compact, Robust Design	Small industrial footprint: Length 62 cm (24.5 inches) × Width 43 cm (17 inches) × Height 45 cm (17.5 inches); 19 inch rack mount operation; Table-top operation; Operates in harsh, non-laboratory environments; Dual beampath design allows error-free verification of spectrometer and gas application without removal of gas cell
Vectra Interferometer	Time-tested, proven design that provides guaranteed, error-free operation for many years; Provides the highest performance in stability, accuracy and reproducibility
User-Replaceable, Pre-Aligned Source	Allows operators to quickly and easily change the source without changing analysis results or recalibrating the system; "No - tools" simplified parts replacement; Long lifetime source
Gas Cell Options	10 meter gas cell; 2 meter gas cell; Accommodates a wide variety of industry-available gas cells from 0.5 to 20 meters
Detector Options	TE cooled DTGS; Liquid nitrogen cooled MCT (24 hour hold time)
USB 2.0 Communications	High-speed data communication

Antaris IGS Analyzer –

From the Market Leader in Fourier Transform Infrared (FT-IR) Spectroscopy

For over 25 years, Thermo Fisher Scientific has led the way in providing high performance, high quality molecular spectrometers. The Antaris IGS analyzer combines our expertise in FT-IR, FT-Raman, and FT-NIR spectroscopy with an innovative new design specifically developed as a dedicated gas analyzer. Extensive discussions with method developers and chemists in the gas industry have allowed us to develop an instrument that you can operate with complete confidence.

In addition to these offices, Thermo Fisher Scientific maintains a network of representative organizations throughout the world.

+27 11 570 1840 • analyze.sa@thermo.com

Australia

+61 3 9757 4300 • analyze.au@thermo.com

+32 53 73 42 41 • analyze.be@thermo.com

Canada

+1 800 530 8447 • analyze.ca@thermo.com

+86 10 8419 3588 • analyze.cn@thermo.com

Denmark

+45 70 23 62 60 • analyze.dk@thermo.com

Europe-Other

Finland / Norway / Sweden

+46 8 556 468 00 • analyze.se@thermo.com

Germany +49 6103 408 1014 • analyze.de@thermo.com

+91 22 6742 9434 • analyze.in@thermo.com

Italy +39 02 950 591 • analyze.it@thermo.com

Japan +81 45 453 9100 • analyze.jp@thermo.com

Latin America +1 561 688 8700 • analyze.la@thermo.com

Netherlands

+31 76 579 55 55 • analyze.nl@thermo.com

New Zealand

+64 9 980 6700 • analyze.au@thermo.com

Russia/CIS

+43 1 333 50 34 0 • analyze.emea@thermo.com

South Africa

Spain +34 914 845 965 • analyze.es@thermo.com

+41 61 716 77 00 • analyze.ch@thermo.com

UK

+1 800 532 4752 • analyze.us@thermo.com

www.thermoscientific.com



Thermo Electron Scientific Instruments LLC, Madison, WI USA is ISO Certified.

©2007-2010 Thermo Fisher Scientific Inc. All rights reserved. All trademarks are the property of Thermo Fisher Scientific Inc. and its subsidiaries.

Specifications, terms and pricing are subject to change. Not all products are available in all countries. Please consult your local sales representative for details.

BR50520_E 10/10M

